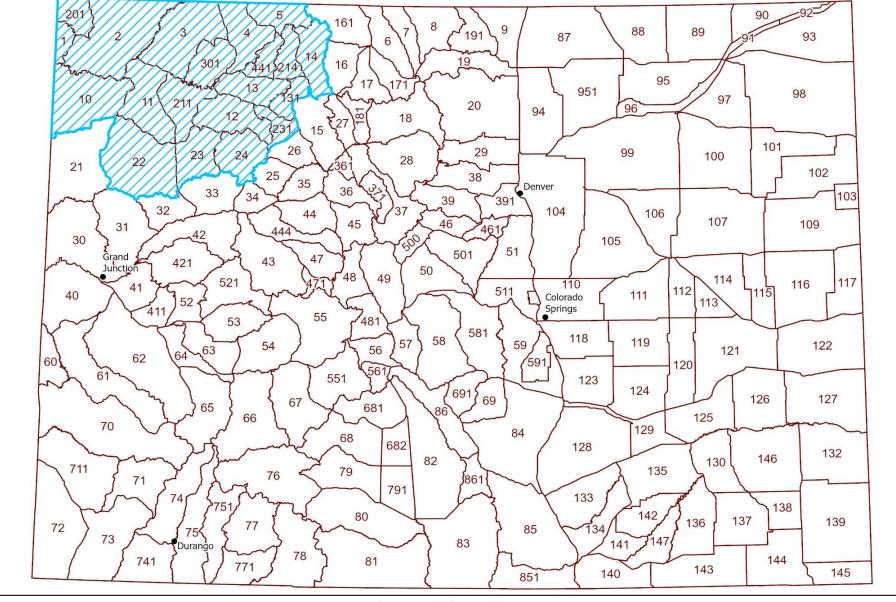
Deer, Elk, Pronghorn, and Moose Limited License Recommendations and State of the Herds Update

Andy Holland - Big Game Manager

Colorado Parks and Wildlife





Severe Winter Zone



DAUs with significant license reductions due to severe winter

0 12.5 25 50 75 100

Severe Winter Zone Deer License Recommendations

 Male and either-sex deer license recommendations are reduced by 5,000 (-48%) combined in D-2 (Bears Ears), D-6 (Rangely), and D-7 (White River).

• Female licenses are reduced by 2,900 (-94%) combined and to the minimum of 10 licenses per hunt code in D-2 (Bears Ears) and D-7 (White River).

Explanation of minimum of 10 licenses per hunt code.



Severe Winter Zone Antlerless Elk License Recommendations

E-2 (Bears Ears) antlerless licenses reduced by 5,600 (-89%)
with all public cow hunts reduced to the minimum of 10
licenses per hunt code.

E-6 (White River) antlerless licenses reduced by 8,700 (-63%).

E-21 (Rangely) antlerless licenses reduced by 400 (-60%).



Severe Winter Zone Pronghorn License Recommendations

- Pronghorn male and female license quotas are reduced to the minimum of 10 per hunt code.
- Male licenses are reduced by 1,100 (-74%)
- Female licenses are reduced by 700 (-83%).
- Affected DAUs include PH-9 (Great Divide), PH-10 (Maybell), PH-11 (Sand Wash), and PH-34 (Axial Basin).



Statewide Overview

- Limited license recommendations
 - 217,000 limited licenses (-31,000, -13%)
 - 2,500 hunt quotas
- 770,000 total big game animals
 - 136 herds or Data Analysis Units (DAUs)
- Acknowledgments



Tiered Approach of Presenting Recommendations

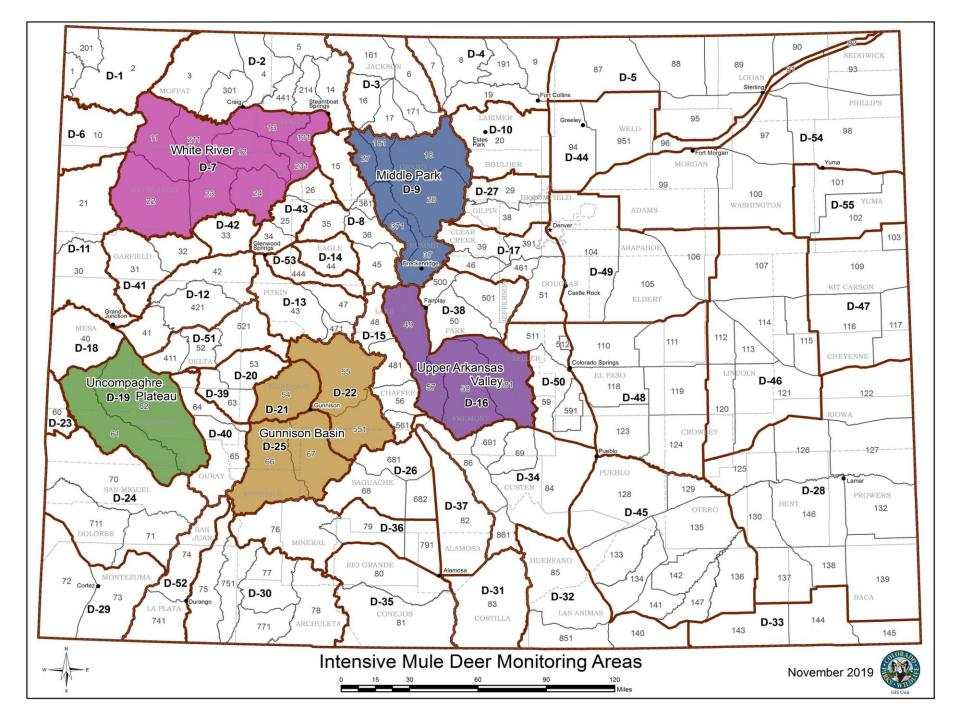
- This presentation (most general)
 - Statewide summary by species
 - Highlighting select Regional and DAU specific changes
- Commission Mailing
 - Letter to Commission
 - Summary by Region and Species Table
 - Species specific tables
 - DAU level summary
 - Chapter 2, recommended quotas for all 2,500 hunts (most detailed)

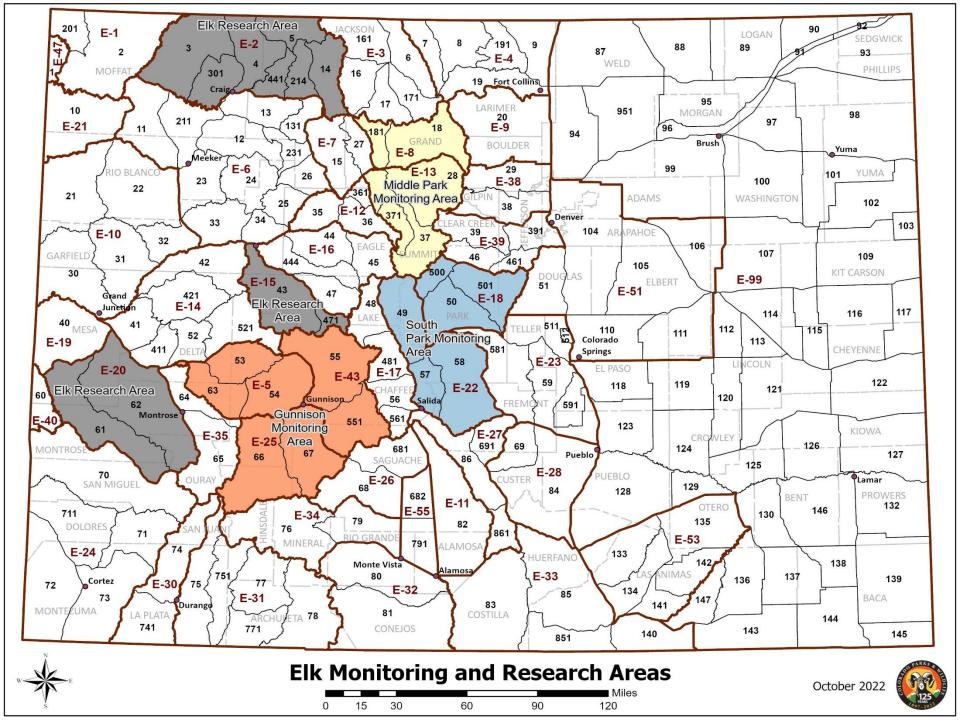


Information Supporting Recommendations

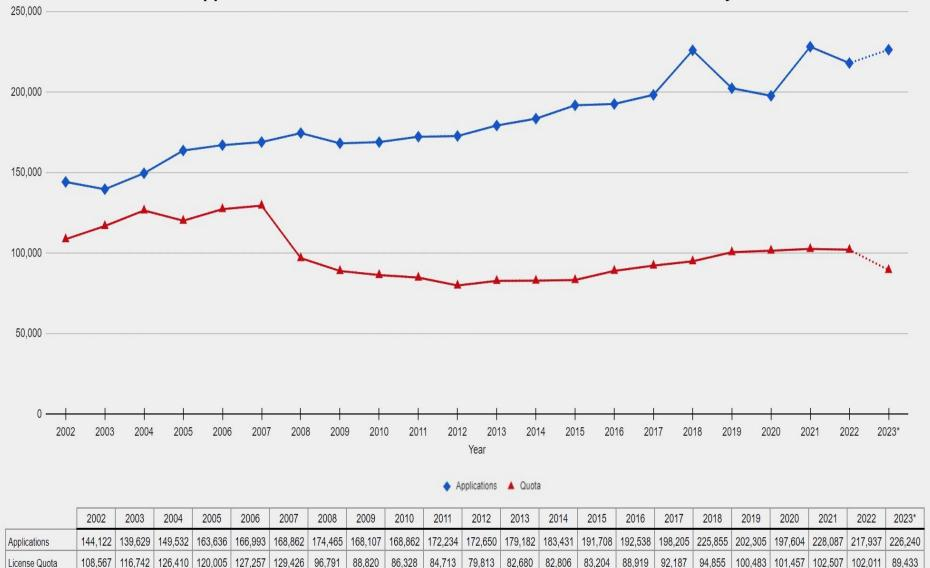
- Herd Management Plan (HMP) objectives
- Herd performance and trends
 - Age and sex classification data
 - Survival rates
 - Population estimates
 - Chronic wasting disease
 - Field observations
 - Public input and reports
- Past licensing trends
- · Previous year's harvest







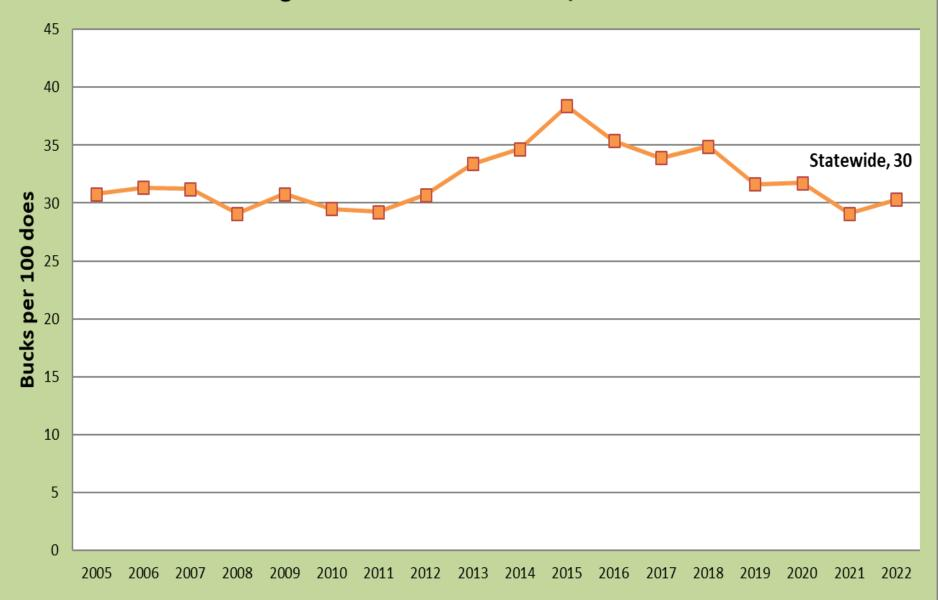
Deer Applications and Limited License Quotas for Established Hunts By Year





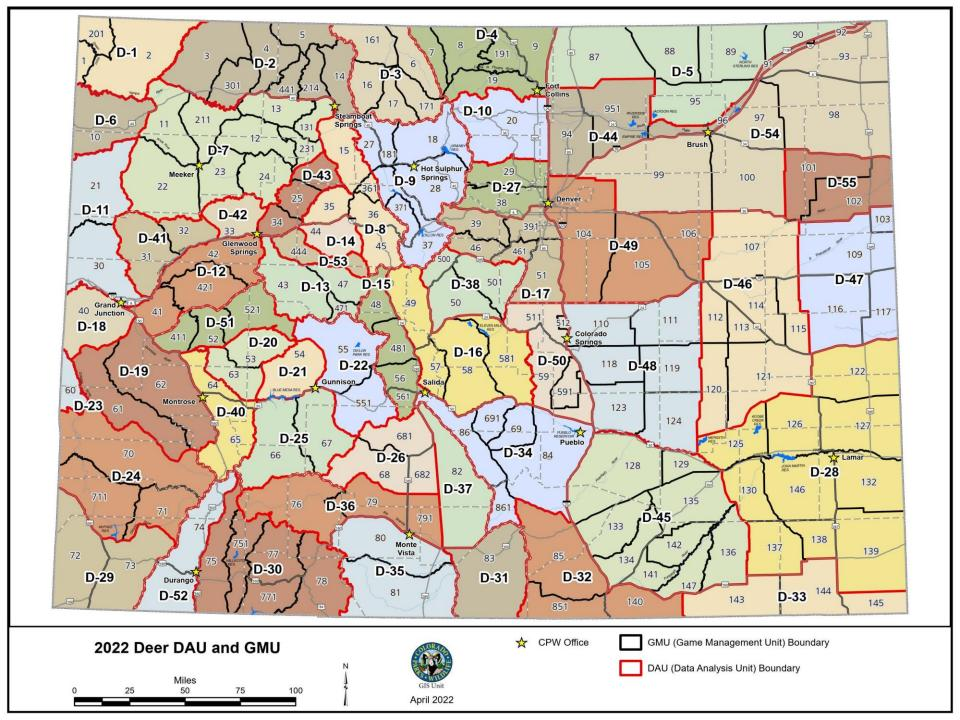


Statewide Average of Post-hunt Deer Buck/Doe Ratios 2005-2022









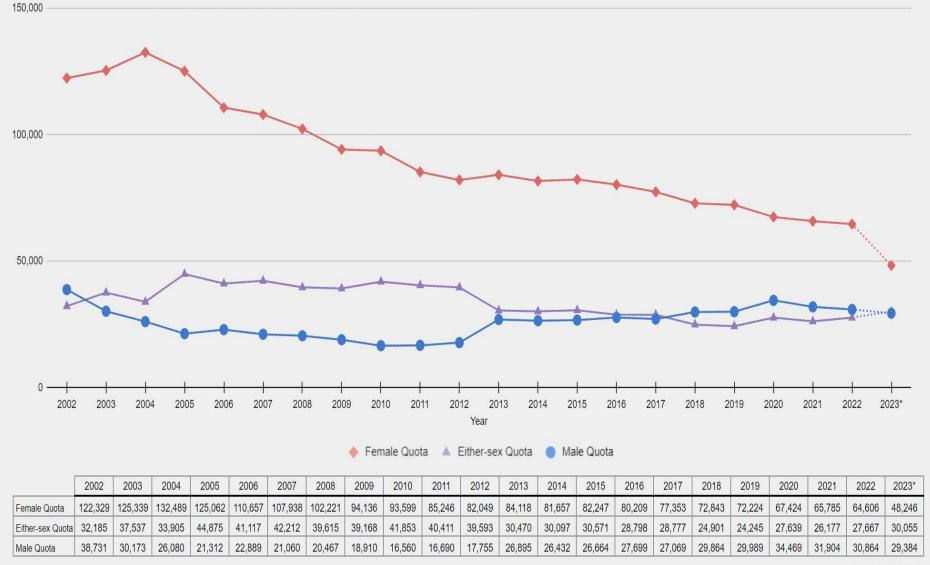
Elk Applications and Limited License Quotas for Established Hunts By Year 250,000 150,000 100,000 50,000 2023* Year

	2002	2003	2004	2005	2006	2007	2008	2009	2010	2011	2012	2013	2014	2015	2016	2017	2018	2019	2020	2021	2022	2023*
Applications	198,245	191,714	197,866	207,108	204,074	202,111	200,826	195,332	192,655	193,380	192,638	198,621	198,649	203,823	202,364	204,024	231,846	204,984	213,230	246,602	237,959	247,015
License Quota	193,245	193,049	192,474	191,249	174,663	171,210	162,303	152,214	152,012	142,347	139,397	141,483	138,186	139,482	136,706	133,199	127,608	126,458	129,532	123,866	123,137	107,685

Applications A Quota



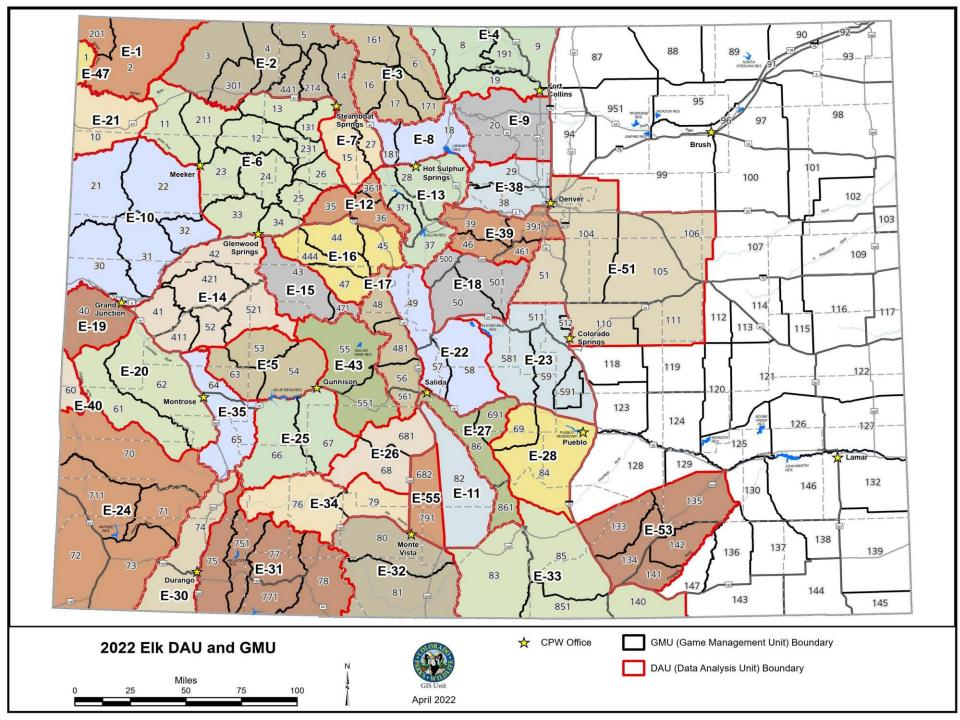
Elk Limited License Quotas for Established Hunts by Sex and Year



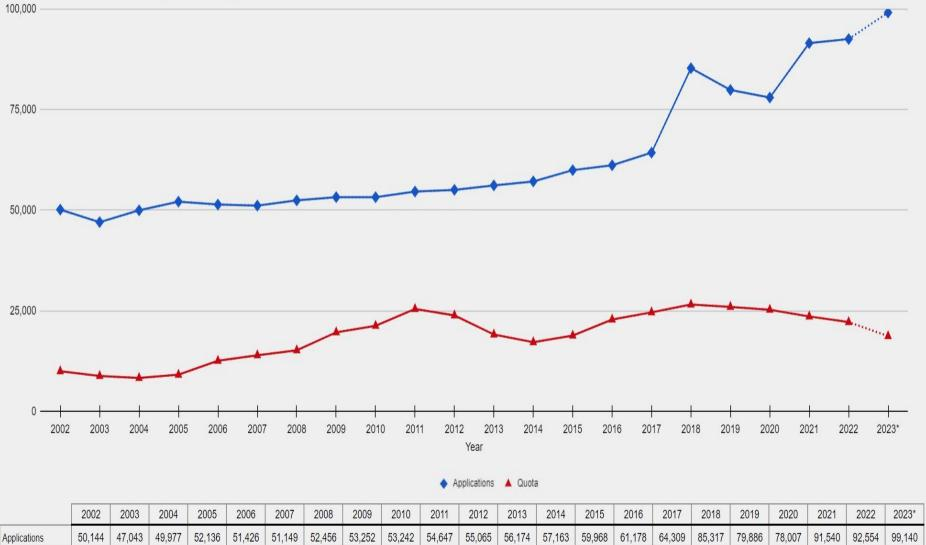
*Projected Estimate







Pronghorn Applications and Limited License Quotas for Established Hunts By Year

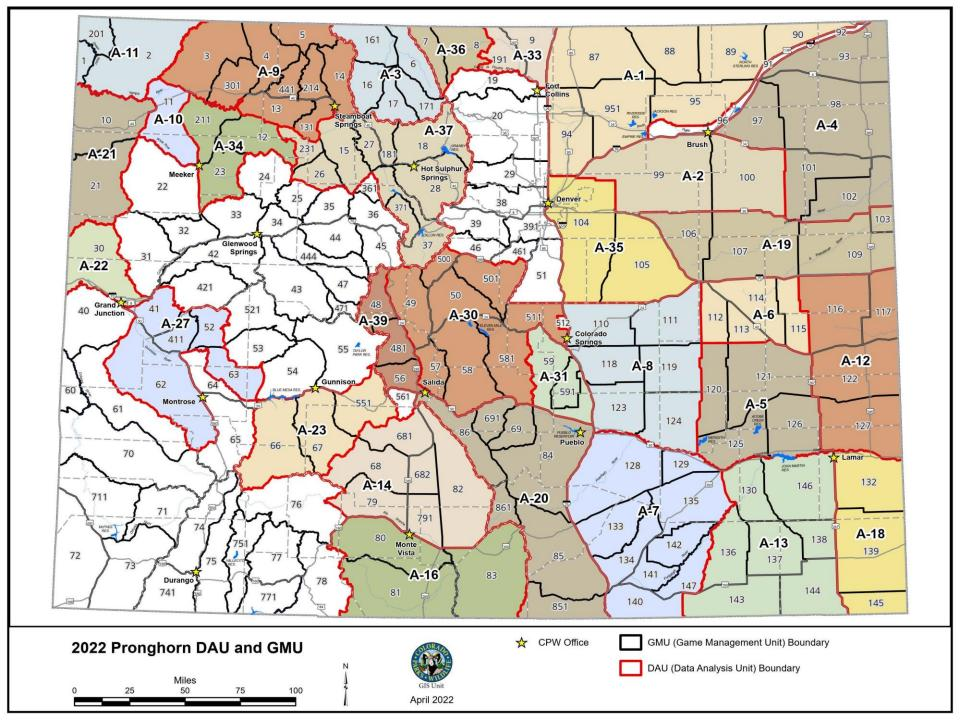


4-	2002	2003	2004	2005	2006	2007	2008	2009	2010	2011	2012	2013	2014	2015	2016	2017	2018	2019	2020	2021	2022	2023*
Applications	50,144	47,043	49,977	52,136	51,426	51,149	52,456	53,252	53,242	54,647	55,065	56,174	57,163	59,968	61,178	64,309	85,317	79,886	78,007	91,540	92,554	99,140
License Quota	9,980	8,802	8,314	9,116	12,573	13,957	15,196	19,651	21,286	25,454	23,866	19,113	17,202	18,853	22,844	24,625	26,563	25,981	25,278	23,596	22,199	18,718

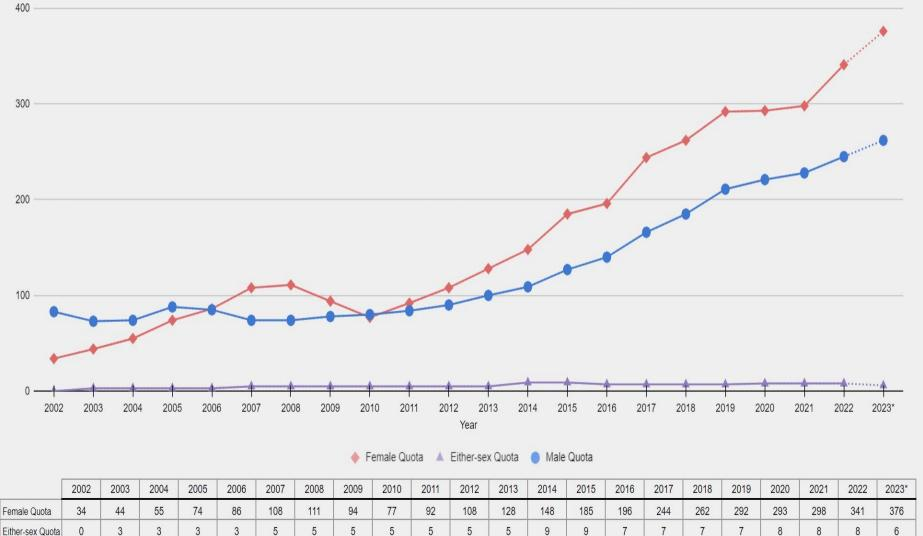








Moose Limited License Quotas for Established Hunts by Sex and Year



 8
 8
 8
 6

 221
 228
 245
 262



Male Quota



