COLORADO PARKS & WILDLIFE

Colorado Mountain Goat Gender Identification Guide

INFORMATION FOR THE MOUNTAIN GOAT IDENTIFICATION QUIZ



CONTENTS

Why harvest female mountain goats? Hunting tips	1
HORN CONFORMATION2-	-3
URINATION POSTURE	.4
GROUP SIZE & COMPOSITION	. 5
AGE ESTIMATION & HORN LENGTH	.6
IDENTIFICATION CHECKLIST	. 7
SHOT SELECTION	.8
MOUNTAIN GOAT HUNTING	9

GET THE SHEEP & GOAT BROCHURE **ONLINE FOR MORE INFORMATION:** cpw.state.co.us/sh/brochure

COLORADO PARKS AND WILDLIFE (CPW)

6060 Broadway, Denver, CO 80216 303-297-1192

cpw.state.co.us



OUR MISSION: The mission of Colorado Parks and Wildlife is to perpetuate the wildlife resources of the state, to provide a quality state parks system and to provide enjoyable and sustainable outdoor recreation opportunities that educate and inspire current and future generations to serve as active stewards of Colorado's natural resources.

COLORADO PARKS AND WILDLIFE DIRECTOR

Dan Prenzlow

CPW receives federal financial assistance from the U.S. Fish and Wildlife Service. In accordance with Title VI of the Civil Rights Act of 1964, Section 504 of the Rehabilitation Act of 1973, Title II of the Americans with Disabilities Act of 1990, the Age Discrimination Act of 1975 and Title IX of the Education Amendments of 1972, the U.S. Department of the Interior and its bureaus prohibit discrimination on the basis of race, color, national origin, age, disability or sex.

NOTICE: Laws and regulations in this brochure are paraphrased for easier understanding and are intended only as a guide. Complete Colorado wildlife statutes and regulations are available at CPW offices listed below and online: cpw.state.co.us/regulations

CPW REGIONAL & AREA OFFICE LOCATIONS

ADMINISTRATION

1313 Sherman St., #618 Denver, 80203 303-297-1192

ONLY the offices below can assist hunters with animal checks and taking samples that are related to hunting activities. See the CPW website for a complete list of our parks locations that can also sell licenses, issue duplicate licenses and accept licenses for refunds.

28167 County Rd. T Brush, 80723 970-842-6300

COLORADO SPRINGS

4255 Sinton Rd. Colorado Springs, 80907 719-227-5200

DENVER

6060 Broadway Denver, 80216 303-291-7227

DURANGO

151 E. 16th St. Durango, 81301 970-247-0855

FORT COLLINS

317 W. Prospect Rd. Fort Collins, 80526 970-472-4300

GLENWOOD SPRINGS

0088 Wildlife Way Glenwood Springs, 81601 970-947-2920

GRAND JUNCTION

711 Independent Ave. Grand Junction, 81505 970-255-6100

GUNNISON

300 W. New York Ave. Gunnison, 81230 970-641-7060

HOT SULPHUR SPRINGS PUEBLO

346 Grand County Rd. 362 Hot Sulphur Springs, 80451 970-725-6200

LAMAR

2500 S. Main St. Lamar, 81052 719-336-6600

MEEKER

73485 Hwy. 64 Meeker, 81641 970-878-6090

MONTE VISTA

0722 S. Rd. 1 E. Monte Vista, 81144 719-587-6900

MONTROSE

2300 S. Townsend Ave. Montrose, 81401 970-252-6000

600 Reservoir Rd. Pueblo, 81005 719-561-5300

SALIDA

7405 Hwy. 50 Salida, 81201 719-530-5520

STEAMBOAT SPRINGS

925 Weiss Dr. Steamboat Springs, 80487 970-870-2197

OVERVIEW

This guide is intended to help mountain goat hunters identify male and female mountain goats. Hunters holding "female-only" mountain goat licenses must become familiar with the identification of mountain goats to ensure proper harvest. Mountain goat hunters will find this information useful.

Mountain goats are relative newcomers to Colorado: They were introduced during six transplant operations between 1948 and 1972. The 55–60 original transplant animals grew to a statewide population estimate of almost 2,000 by 2005. As populations have increased, hunting has become more important for keeping mountain goat numbers in balance with available habitat. Either-sex licenses have been issued for several years; however, in a few units it has been difficult to meet population objectives without overharvesting males. Consequently, female-only mountain goat licenses may be issued at times in selected hunting units.

Why Harvest Female Mountain Goats?

Mountain goats have done well in Colorado with several populations exhibiting high productivity. In some cases, populations have increased rapidly, causing concern about overuse of fragile alpine habitats and negative impacts to other wildlife species. As with other big-game species, adequate female harvest is the key to maintaining mountain goat populations at sustainable levels. Colorado Parks and Wildlife closely monitors mountain goat populations and the number of males and females harvested each year. Consequently, hunters with either-sex licenses are encouraged to harvest females or nannies if they so choose, even in units where female-only licenses are also issued.

Hunting Tips

Whether you are hunting with an either-sex or a female-only license, patience and good optics are essential. Mountain goats generally live in open country and are not difficult to observe from vantage points. Mountain goats use cliffs and other precipitous terrain for security. A hasty shot may result in losing an animal



that you cannot retrieve from a ledge or in shooting a goat of the wrong sex for your license. Wait until the goat travels some distance from dangerous terrain and you have correctly identified it as a legal animal. Get close if you are not sure whether the animal is a male or female. While you are watching and waiting, other goats may appear, offering a better shot opportunity.

HORN CONFORMATION

There are differences in the general conformation or appearance of male and female mountain goat horns. Here's what to look for:

MALES

- Large bases, larger than eye
- Bases closer together
- Horn heavy throughout most of length
- Horns are base heavy with more taper from base to tip
- More curvature throughout length



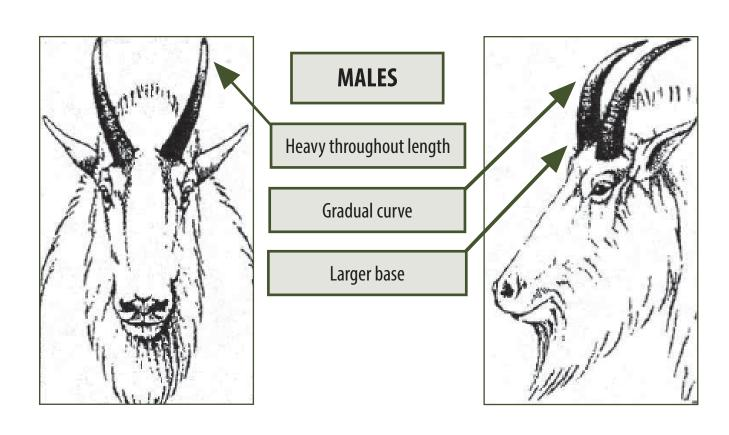


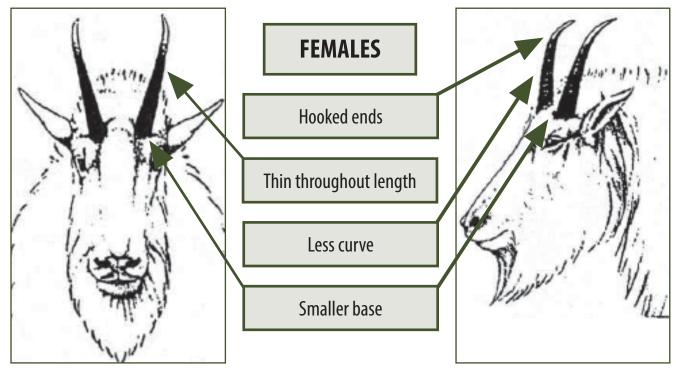
FEMALES

- Smaller bases, smaller than or equal to eye size
- Wide space between horn bases
- Thin horns for entire length
- Straight horns with most curve near ends of horn









Illustrations © Wayne D. Lewis, CPW

URINATION POSTURE

Mountain goats often urinate soon after standing up from a bedded position. Hunters can use the urination posture as a way to tell males from females. This is another example of why patience is so important when hunting mountain goats.

MALES

- Stands up and stretches hind legs backward
- Splays back legs slightly to the side
- Slightly arches back



FEMALES

■ Squats with rump near ground



EXTERNAL GENITALIA

 Scrotum may be visible from rear when goat is in short summer coat.



EXTERNAL GENITALIA

 Dark vulva patch may be visible from rear when tail is raised.



GROUP SIZE & COMPOSITION

Mountain goats can be found in small groups consisting of males or groups of females with kids and yearlings, or in larger, mixed groups. Males may even be found alone. When observing a group of mountain goats, hunters should be patient and watch for indicators to help tell males from females. If young are present, watch for female/young association. Groups of mountain goats also allow hunters the opportunity to compare horn shape and size, and watch for urination posture. However, comparing body sizes can be unreliable for gender identification, as young males are similar in size to adult females.

Here are some examples:








AGE ESTIMATION & HORN LENGTH

- Horn length is **NOT** useful to tell males from females.
- In mountain goats, **94% of horn growth occurs in the first 3 years**, so fairly young goats may have long horns.
- Age can be determined by counting horn rings or annuli.
- The first year ring or annuli is not visible, start counting at 2 inches.
- This goat is at least 6 years old, and there may still be another annuli hidden by the hair.



IDENTIFICATION CHECKLIST

POSITIVE GENDER IDENTIFICATION CRITERIA

- Urination posture
- External genitalia



Female with young



Male

PROBABLE GENDER IDENTIFICATION CRITERIA

- Horn base mass
- Overall horn mass
- Distance between horn bases
- Horn curvature



Female



Male on left, female on right

SHOT SELECTION

Mountain goats are adapted to living in rugged country. Mountain goats rely on steep outcroppings and cliffs for escape routes.

- ► Hunters need to be patient and to not rush the shot.

 Taking poor shots can result in the animal tumbling off cliffs or skidding and bouncing down a boulder, field which can make retrieval difficult and dangerous. Taking rushed or hasty shots can result in a wounded animal in precipitous terrain take your time.
- ▶ Be sure to have a safe backstop before attempting a shot.
- ► Be patient and positively identify your target. Experienced goat hunters wait until the animal is away from dangerous terrain before taking the shot.
- ▶ Broadside shots are preferred.



MOUNTAIN GOAT HUNTING

Please take the time to become proficient at mountain goat gender identification. Use this guide as a reference, take it into the field while scouting prior to hunting and practice with it until you are certain you can tell males from females. When you go hunting, the most important thing to do is to **take the time necessary** to positively identify a mountain goat before attempting to harvest the animal.

MORE MOUNTAIN GOAT HUNTING TIPS:

- ▶ Any goat, male or female, may be harvested with an either-sex license.
- ▶ Only female goats, or nannies may be harvested with a female-only license.
- ▶ Be patient and wait for enough clues and characteristics to positively identify that a goat is a female when hunting with a female-only license.
- ▶ If you mistakenly harvest a male or billy while hunting on a female-only license:
 - You must report big game accidentally killed to CPW before continuing to hunt and as soon as practical.
 - Before contacting CPW, field dress the animal to avoid spoiling the meat.
 - CPW evaluates the circumstances of each incident on its own merits.



COLORADO PARKS AND WILDLIFE

6060 Broadway, Denver, CO 80216 303-297-1192

cpw.state.co.us

REPORT POACHERS



OPERATION GAME THIEF: 1-877-265-6648 EMAIL: GAME.THIEF@STATE.CO.US

Earn a reward payment for reporting wildlife violations by calling Operation Game Thief. Callers can remain anonymous. (*This number is not for information requests or emergencies.*)